# Jojoba and Castor Oils as Fluids for the preparation of bio greases: A Comparative Study

El-Adly R. A., Ahmed H. Bedier, Modather F. Hussein, Enas A. Ismail and Mahmmoud M. El-Emary.

**Abstract**— The search for environmentally friendly materials that have the potential to replace mineral oil in various industrial applications is considered a priority research in the fields of lubricants, fuels and energy sectors. Accordingly, vegetable oils seem to be significant potential base fluids and as a substitute for mineral oils as greases formulations. The aim of this study is to investigate the comparison of jojoba and castor oils as base fluids for producing bio- based greases. In this respect, the sulfurization of jojoba and castor oils was carried out at temperatures ranging from 110 to 170°C. The physicochemical properties of the sulfurized jojoba and castor oils were found be better than the non-sulfurized oils. The flow and the viscoelastic properties of these oils had been studied by the programmable Rheometer HADV-III ultra- system that was operated in either a steady rotation or in an oscillatory mode. The obtained data revealed that the flow behavior depended to a large extent on the nature of the aforementioned oils. Jojoba oils exhibited properties close to castor oil except for the oxidation stability which was better for jojoba oil. The influence of these oils and their sulfurized products on the properties of the prepared bio greases from the sulfurized oils. The data obtained in this investigation indicated that the prepared bio greases from the sulfurized product showed an improvement in the oxidation stability than the corresponding greases based on the castor oil or its sulfurized product. An opposite trend was observed concerning the consistency and the flow properties. It was concluded that the jojoba and castor oils showed appropriate properties to be used as fluids for bio lubricating greases. In addition, the performance characteristics of the obtained greases were largely dependent on the type of the base fluid.

\_\_\_\_

Index Terms— Jojoba oil, Castor oil, Sulfurization , Rheology, Bio lubricant and Bio greases.

\_ \_ \_ \_ \_ \_ \_ \_ \_ \_

### **1** INTRODUCTION

ithin the area of alternate sources of lubricants, a new frontier remains for researchers in the field of lubricating greases. Lithium greases have good multi-purpose prop-

erties, e.g. high dropping point, good water resistance and good shear stability. The preparation, evaluation and development of lithium lubricating greases from low cost starting materials such as, bone fat, cottonseed soapstock and jojoba meal was explored <sup>(1-5)</sup>.

The role of the jojoba oil and its meal as novel additives for sodium lubricating greases was investigated <sup>(6)</sup>. Jojoba oil may be considered a low-energy replacement for conventional fats and oils The chemical composition of jojoba oil is unique in that it contains little or no glycerin and that most of its components fall in the chain-length range of  $C_{36}$ - $C_{42}$ . Linearity and close-range composition are probably the two outstanding properties that give jojoba oil its unique characteristics. Jojoba oil molecules contain two double bonds separated by an ester bond. These three active centers have been proven to be the source of a very large number of intermediates or final products <sup>(7)</sup>.

• Co-Author name is

The castor oil plant (*Ricinus communis*), a member of the large spurge family (Euphorbiaceae), is a native of tropical Asia and Africa. Castor oil has long been known as medicinal oil and was primarily used as purgative or laxative to counter constipation <sup>(8)</sup>.

Moreover, it possesses nauseate properties and is classified as non-edible oil. The plant was already grown for its oil in Egypt some 6000 years ago. Nowadays, it is naturalized and cultivated on commercial scale all around the world in temperate zones. Asia can be considered as the main player for oils and fats used for the oleochemical industry <sup>(9-11)</sup>.

Lubricating greases are widely used in mechanical components of various kinds of machines. Greases are solid or semifluid lubricant. They basically consist of liquid lubricant and thickening agent which constructs fibrous microstructures in lubricant. Other ingredients which produce special properties may be included <sup>(12-14)</sup>. Because of this two-phase system, the special features of greases such as the long interval of lubricant supply or the simple sealing mechanism are induced.

Environmentally friendly lubricants and greases are already on the market <sup>(15)</sup>. These products are very desirable in total loss lubricants such as railroads. Certain synthetic greases, which are based on low molecular weight poly  $\dot{\alpha}$  –olefin, polyglycols, polyol esters, and diesters, are biodegradable and environmentally friendly, but their higher cost limits their applications only in niche areas such as aerospace, computer, and medical applications <sup>(16)</sup>.

In this respect, vegetable oil based greases have poor thermo-oxidative stability and thus cannot be used at high temperatures. Dwivedi et al. <sup>(17)</sup> described the preparation of total vegetable oil based grease using castor oil. Florea et al. <sup>(18)</sup> have

<sup>•</sup> Author name is

Refaat A. El-adly, professor of petroleum chemistry in Egyptian petroleum Research Institute, Cairo, Egypt., PH 00201224892927. E-mail: author\_refeladly@hotmail.com

Ahmed Hhammam Bedair, professor of Organic chemistry in Faculty of science, Chemistry Department, Al-Azhar University, Cairo, Egypt.
 Modather F. Hussein, Lecture in Faculty of science, Chemistry Department, Al-Azhar University, Assuit branc.

<sup>3-</sup> Enas A. Ismaelm, Researcher in Egyptian petroleum Research Institute, Cairo, Egypt.

<sup>4-</sup> Mahmmoud M. El-Emary, professor of Applied chemistry in Egyptian petroleum Research Institute, Cairo, Egypt.

studied the effect of different base fluids on the properties of biodegradable greases. In most applications, a suitable composition of grease is desired with good performance properties capable of use in multifunctional products. Despite the overwhelming importance of biodegradable greases, very little is known about the relationship between their composition and performance properties. Soybean oil has also been used by American researchers for manufacturing soy grease for lubrication heavy duty truck. Unfortunately, research and or manufacturing of such a biogrease from jojoba and castor oils are rarely reported. This paper is an attempt to understand how the composition of jojoba, castor oils and their sulfurization in biobased grease affects on their properties.

### 2. PROCEDURE FOR PAPER SUBMISSION

### 2.1 Materials and techniques

Jojoba and castor oils were obtained locally as the biodegradable fluids for preparing bio greases under investigation. Jojoba oil was supplied by the Egyptian National Oil Company and castor oil was supplied by El-Nasr pharmaceutical chemical Co. Jojoba and castor oils are designated as JO and CO, respectively. Lithium stearate was kindly supplied by Morgan Co.

Oxidation assessment for the jojoba and the castor oils were determined according to the method describe by Tod et al <sup>(19)</sup>. In this respect, a sample of oil was heated at 100°C while air was bubbled through it and the volatiles created were transferred to a water trap where the conductivity was measured .The induction period endpoint was determined by the time it took for the sample to begin a rapid increase in the conductivity. The time required for the sample to reach its induction period endpoint was termed the Oil Stability Index (OSI). The peroxide values and iodine values were determined using the International standard method.

The average molecular weight was measured by gel permeation chromatography (Water 600E) equipped with styagel column operated at 40°C and a flow rate of 0.4 ml/min. The refractive index instrument model Water 4110 and toluene (HPLC grade) were used as a mobile phase.

The thermo gravimetric analysis for oils under investigation was carried out in a TA Instruments SDTQ 600 simultaneous TGA-DSC thermo gravimetric analyzer. The analyzers were conducted for a total sample mass of  $16.0 \pm 0.4$  mg. A known amount of the sample was loaded and evenly spread on the alumina micro crucible. The samples were heated under nitrogen flow (100 ml min<sup>-1</sup>) from 50 to 550°C, at 5 °C/ min.

Rheological characterization for the samples under investigations was performed on a Brookfield programmable Rheometer LV DV-III UITRA used in conjunction with Brookfield software, RHEOCALC V.2. Through RHEOCALC, all Rheometer functions (rotational speed, instrument % torque scale, time interval, set temperature) were controlled by a computer. The corresponding shear stress, shear rate, dynamic viscosity and consistency index were also recorded through the software. The temperaturewas controlled by connection with a bath controller HT-107 and measured by the attached temperature probe. Before carrying out the measurements, the Rheometer DV-III UITRA should be turned on, leveled and auto zeroed. The level was adjusted using the three feet on the bottom of the base and was confirmed using the bubble on the top of the head. The feet was adjusted until the bubble was inside the center target and the level was set prior to auto zero. Eight grams of the tested sample were placed in the cup (chamber) of the apparatus. The spindle used was SC4-18 controllinthe cooling and heating through the refrigerating/heating circulating bath.

The rheological behavior and the flow properties of the jojoba and castor oils were carried out at different temperatures namely, 40°C, 60°C, 80°C and 100°C; while for the prepared greases were carried out at 110°C.

Fatty acid analysis for JO and CO were identified using Agilent 6890 series GC apparatus provided with a DB-23 column ( $60m \times 0.25\mu m$ ). Fatty acids were transformed into their methyl esters and were directly injected in to the GC. The carrier gas was N<sub>2</sub> with a flow rate of 2.2 ml/min. The injector temperature was 250°C and that of FID detector was 270°C .The program temperatures setting were as follows: 150°C to 225°C at 50°C/min, and then held at 225°C for 20min.

### 2.2. SYNTHESIS OF THE SULFURIZED JO & CO

Jojoba molecules contain two double bonds, also, castor oil contain three double bonds in its glycerides molecules. These bonds are considered active sites for many reactions. Accordingly, sulfurization of jojoba and castor oil were carried out by the addition of 4%, 6%, 8% and 10% weight of elemental sulfur. The obtained sulfurized jojoba are designated as SJ4, SJ6, SJ8 and SJ10 respectively while the sulfurized castor oil are designated as SC4, SC6, SC8 and SC10 respectively.

The total sulfur for each test, to be added, was divided into four portions. Each portion was added at temperatures 110, 130, 150, and 170°C followed by stirring while nitrogen gas was flushed. To ensure that all the added sulfur was reacted, the products obtained were tested using a filter paper wetted with lead acetate. The physicochemical properties of the obtained sulfurized jojoba and castor oils were carried out according to standard methods<sup>(21-22)</sup>.

The sulfur content in each sample was determined by X-ray fluorescence model spectro phoenix II.

### 2.3. GREASES PREPARATION

Four grades from bio based greases were prepared based on Jojoba oil, Castor oil, Sulfurized jojoba (SJ8) and Sulfurized castor (SC8) designated as G1, G2, G3 and G4, respectively. Mean while, thickening agent for these greases was lithium stearate. These biogreases were prepared according to a procedure described elsewhere <sup>(23)</sup>. The physicochemical properties of the obtained bio greases were determined according to ASTM methods as mentioned in table 4.

### 3. RESULTS AND DISCUSSION

There had been a lot of interest in using vegetable oils as renewable raw materials for new industrial products including lubricants. This emphasis on environmentally friendly lubriInternational Journal of Scientific & Engineering Research, Volume 5, Issue 6, June-2014 ISSN 2229-5518

cants was largely due to the rapid depletion of world fossil fuel reserves and increasing concern for environmental pollution from the excessive mineral oil use. Jojoba and castor oils are promising candidates in this study as base fluids for prepared bio based grease. Jojoba is unique among plants in that its nuts contain about 50% by weight of a practically odorless, colorless oil compound mainly of the straight chain monoesters of C<sub>20</sub> and C<sub>22</sub> alcohols and acids, with two double bonds, one at each side of the ester bond. The almost complete absence of glycerin indicated that jojoba differed radically from all other known seed oils: it is not a fat but a liquid wax <sup>(24)</sup>. In this respect, the physicochemical properties of local jojoba and castor oils were determined using ASTM/IP standard test methods and are summarized in Table 1. Generally, the perox-

methods and are summarized in Table 1. Generally, the peroxide value and total acid number are used as an index of the degree of oxidative rancidity of the vegetable oils. The experimental data in Table 1, showed that the jojoba oil had lower values for both peroxide value and total acid number as compared with castor oil. In addition, the oxidation stability indexes for the JO and CO were 51 and 19, respectively. This revealed that the degree of oxidative rancidity of jojoba oil was lower than in castor oil. This was due to the role of the chemical structures of jojoba oil and its natural antioxidants such tocopherol <sup>(24-25)</sup>. On other hand, the density of jojoba oil was low as compared with castor oil because jojoba oil is actually a wax comprised of fatty alcohols and acids. Based on this findings jojoba oil had a high viscosity index as compared with castor oil.

Inspection of the data of the physicochemical properties shown in Table (1), revealed the possibilities for the development of these oils under investigation and their suitability to produce lubricants to be used in the preparation of lubricating greases.

The chemical compositions of the jojoba and castor oils were investigated using GC model. The analyses were used to determine the fatty acids. The obtained data in Table 2, showed that the identified fatty acids in jojoba oil were lauric acid, palmetic acid, palmitoleic acid, stearic acid, oleic acid, linoleic acid, linolenic acid, eicosenic acid, deocosenoic acid, Tetracosenoic acid and Hexacosenoic acid with percentages; 0.03,1.62, 0.6, 0.17, 10.11, 0.19, 0.25, 57.13, 11.36, 10,6 and 8.46 respectively. This indicated that the main components were eicosenic and deocosenoic acids. The results obtained agreed with those reported by Miwa<sup>(26)</sup>.

This proved that the chemical composition of jojoba oil was unique in as much as it contained little or no glycerin and that most of its components fell in the chain-length range of  $C_{36-42}$ . Linearity and close range composition are probably the two out-

standing properties that gave jojoba oil its unique characteristics. In the meantime, jojoba oil molecules contain two double bonds separated by an ester bond. These three active centers had been proven to be the source of a very large number of intermediates or final products.

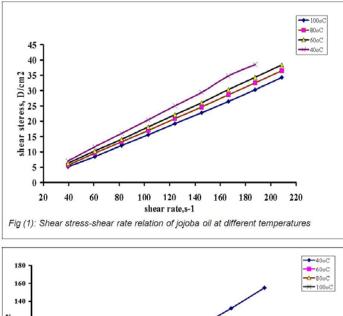
Table (1): The physico-chemical properties of jojoba and castor oils

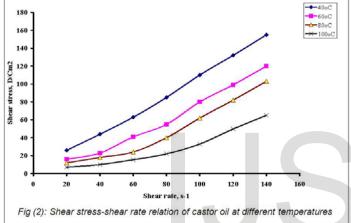
| Characteristics                                | Jojoba oil | castor oil | Test      |  |
|--|------------|------------|-----------|--|
| Density, g/ml @ 25/25°C                        | 0.863      | 0.965      | D.1298    |  |
| Refractive index, n <sub>D</sub> <sup>20</sup> | 1.4652     | 1.4665     | D.1218    |  |
| Kinematics viscosity, c St.                    |            |            |           |  |
| at 40°C  | 26         | 317.96     | D.445     |  |
| at 100°C                                       | 7.5        | 20.23      | D.445     |  |
| Viscosity index                                | 257        | 68.69      | D.189     |  |
| Dynamic Viscosity, @ 50°C (rpm 30), cP         | 13         | 175.3      | D.97      |  |
| TAN, mg KOH/gm. @72 h                          | 0.89       | 1.85       | D.664     |  |
| Average Molecular weight                       | 604        | 1350       | GPC       |  |
| Iodine value                                   | 82.1       | 87.5       | D-5554    |  |
| Oxidation stability index                      | 51         | 19         | Cd 12b-92 |  |
| Peroxide value                                 | 0.9        | 5.5        | ISO 3960  |  |

In addition, Table 2 showed that the identified fatty acids in castor oil are ricinoleic acid, palmetic acid, stearic acid, oleic acid, linoleic, linolenic acid and eicosenic acid with percentage; 83.6, 1.1, 1.92, 4.11, 6.76, 0.65 and 0.5 respectively. In general, the obtained data showed that the fatty acids compositions in the jojoba and castor oils depended on the origin of the planting oil, climatic conditions and soil composition.

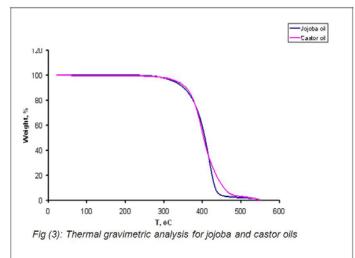
The rheological behavior of jojoba and castor oils had been determined by the viscometric shear rate and the shear stress rate measurements at 40°, 600, 800 and 100°C, are shown in Figures 1& 2. These figures showed that the flow behavior for the above mentioned oils were Newtonian. With respect to the variation in the shear stress as corresponded to the shear rate; castor oils showed higher variations than the jojoba oil, indicating that the force applied to shear and yield stress of the castor are higher. This view is in agreement with the dynamic viscosity data for local jojoba and castor oils as shown in Tables 1. It may be explained that the shear applied in castor oil broke down the internal structure within the bulk (triglycerides) rapidly and was temperature dependent. Also, the increase in temperature tended to increase the molecular motion and reduce the attractive forces between the molecules.

| Chemicalname          | Common name         | Structure | JO    | co           |  |
|-----------------------|---------------------|-----------|-------|--------------|--|
| Tetradecanoic acid    | Myristic acid       | C14:0     | 0.03  | -            |  |
| Hexadecanoic acid     | Palmitic acid C16:0 |           | 1.62  | 2.2          |  |
| Hexadecanoic acid     | Palmitoleic acid    | C16:1     | 0.6   | 1.92<br>4.11 |  |
| Octadecanoic acid     | Stearic acid        | C18:0     | 0.17  |              |  |
| Octadecanoic acid     | Oleic acid          | C18:1     | 10.11 |              |  |
| Octadecadienoic acid  | Linoleic acid       | C18:2     | 0.19  | 6.76         |  |
| Octadecatrienoic acid | a-Linolenic acid    | C18:3     | 0.25  | 0.65         |  |
| Ricinoleic acid       | Reconolic acid      | C18:1     |       | 83.61        |  |
| Eicosenic acid        | Arachidic acid      | C20:0     |       | 0.1          |  |
| Eicosenic acid        | Eicosenoic acid     | C20:1     | 57.13 | 0.5          |  |
| Deocosenoic acid      | Docosenoic acid     | C22:1     | 11.63 |              |  |
| Tetracosenoic acid    | tetracosenoic acid  | C24:1     | 10.6  |              |  |
| Hexacosenoic acid     | Hexacosenoic acid   | C26:1     | 8.46  |              |  |





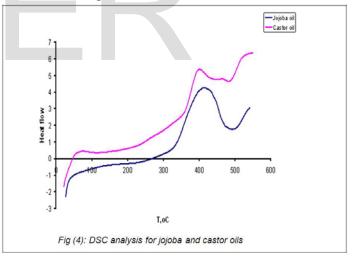
Accordingly, jojoba was close to Newtonian behavior and was weekly dependent on temperature as compared with castor oil.



The thermal stability and phase transition of the vegetable oils had attracted the attention of several researchers <sup>(27-28)</sup>. It was therefore of interest to investigate the thermal behavior of the jojoba oil as compared with to castor oil. The TG\DSC thermo grams of jojoba and castor oils are shown in Figures 3

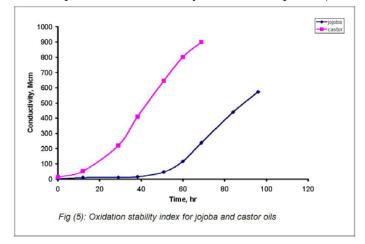
& 4. Careful inspection of these Figures showed that the weight changes and thermal activities in terms of the exothermic or the endothermic heat flows during the oxidation reactions. The TG thermo grams (Figure 3) did not clearly differentiate between the jojoba and the castor oils. But, the DSC thermo grams (Figure 4) provided better information on the oxidation performance and the thermal transitions occurring within a temperature test ranging from zero to 500° C of both oils under study. The behavior shown in these Figures indicated that the isothermal TGA\DSC could be effectively used to compare the oxidative and thermal performances of such vegetable oils. In addition, the local jojoba oil showed comparatively a better oxidative and thermal performance than the local castor oil. This revealed that the role of the degree of unsaturation double bonds and structural configuration of both oils. This view agreed with the data presented in Table 2; jojoba oil contains low percentage of the polyunsaturated fatty acids as compared with castor oil.

The mechanism of the autoxidation of vegetable oils was well studied<sup>(29)</sup>. Vegetable oil oxidation was initiated by the formation of free radicals. Free radicals could easily be formed from the removal of a hydrogen atom from the methylene group next to a double bond. Free radicals rapidly reacted with oxygen to form a peroxy radical. The peroxy radical could then attack another lipid molecule to remove a hydrogen atom to form a hydroperoxide and another free radical, propagating the oxidation process. Two compounds are obtained from this process.

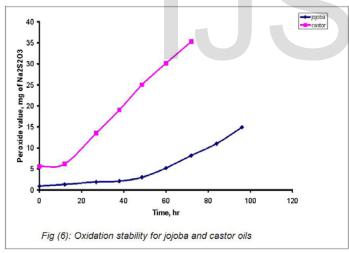


They are containing primary oxidation compounds such as hydro peroxides and secondary oxidation compounds such as volatile organic compounds, which are formed following the decomposition of the triglyceride hydro peroxide. For this reason, the methods used to assess the oxidation stability of the vegetable oil formulations must be carefully matched to the intended application in order to obtain realistic estimates. In this respect, the changes in the chemical composition of jojoba and castor oils caused by oxidation were analyzed according to the method reported by Tod et al <sup>(19)</sup>.

This method monitored the compounds resulting from the decomposition of the highest molecular weight of the hydroperoxides, short chain fatty acids and alcohols (primary oxidation products and secondary oxidation compounds).



The effects of the variation in the oxidation time on conductivity had been investigated from zero time to 100 hours in case of the local jojoba oil and from zero time to 75 hours for the local castor oil. The analytical data obtained are presented in Figures 5. This figure presented an overview on the quantity of the volatiles compounds which resulted from the oxidation reaction that happened during the tested time. In case of the jojoba oil the end point observed was 51 hours. However, in the case of castor oil the end point was 19 hours.



In this respect, Figure 6 represents the effect of oxidation time on the peroxide value of the jojoba and castor oils. The results showed that the peroxide values for castor oil were increased markedly after 10 hours. In contrast, in case of the jojoba oil the peroxide values were almost stable until 35 hours and slightly increased after 50 hours.

Table1, clearly indicated that the jojoba oil was, in general, more effective in controlling the oxidative deterioration and more efficient in preventing the formation of primary oxidation products and secondary oxidation compounds. This was attributed to the tocopherol isomers in jojoba oil which acted as an antioxidant (25,29).

| Characteristics                                | SJ4    | SJ6    | SJ8    | SJ10  | Test          |
|--|--------|--------|--------|-------|---------------|
| Density, g/ml @ 25/25° C                       | 0.825  | 0.836  | 0.863  | 0.895 | D.1298        |
| Refractive index, n <sub>D</sub> <sup>20</sup> | 1.4675 | 1.4685 | 1.4689 | 1.472 | D.1218        |
| Kinematics viscosity, cSt.                     |        |        |        |       |               |
| at 40°C  | 55     | 75.56  | 94.35  | 115.  | D.445         |
| at 100°C                                       | 14     | 20     | 25.4   | 32.2  | D.445         |
| Viscosity index                                | 267    | 288.56 | 300.1  | 315.3 | D. 189        |
| Dynamic Viscosity, @ 50<br>°C (rpm 30), cP     | 45.5   | 80.25  | 95.8   | 128.6 | D.97          |
| TAN, mg KOH/gm @72h                            | 0.74   | 0.59   | 0.42   | 0.27  | <b>D-9</b> 74 |
| Average Molecular<br>weight                    | 1227   | 2002   | 2299   | 3250  | GPC           |
| Iodine value                                   | 66.8   | 51.5   | 33.6   | 21.2  | D-5554        |
| Sulfur content, %                              | 3.1131 | 5.0191 | 7.4299 | 8.317 | D-2622        |

Table (3): The physico chemical properties of the sulfurized jointha oil

Comparative investigation between jojoba and castor oils through the sulfurization reaction were carried out by the addition of different concentrations of elemental sulfur, 4%, 6%, 8% and 10%; the obtained sulfurized jojoba are designated SJ4, SJ6, SJ8 and SJ10 respectively (Table 3), but the obtained sulfurized castor oils are designated SC4, SC6, SC8 and SC10, respectively (Tables 4).

| Characteristics                            | SC4    | SC6    | SC8    | SC10   | Test         |
|--|--------|--------|--------|--------|--------------|
| Density, g/ml @ 25/25, °C                  | 0.975  | 0.984  | 0.990  | 0.994  | D.1298       |
| Refractive index, nD20                     | 1.468  | 1.471  | 1.473  | 1.475  | D.1218       |
| Kinematics viscosity, c St.                |        |        |        |        |              |
| at 40oC                                    | 367.85 | 410.38 | 452.38 | 485.3  | D.445        |
| at 100oC                                   | 25.26  | 30.29  | 42.37  | 55.34  | D.445        |
| Viscosity index                            | 90.112 | 104.09 | 144.95 | 181.1  | D.189        |
| Dynamic Viscosity, @ 50<br>oC (rpm 30), cP | 212    | 254    | 288.36 | 315.85 | <b>D.</b> 97 |
| TAN, mg KOH/gm @72h                        | 1.57   | 1.24   | 1.01   | 0.88   | D-974        |
| Average Molecular weight                   | 1980   | 2580   | 3196   | 4540   | GPC          |
| Iodine value                               | 66.8   | 58.7   | 45.6   | 30.6   | D-5554       |
| Sulfur content, %                          | 3.218  | 5.071  | 7.363  | 8.281  | D-2622       |

The tabulated data indicated that the viscosity index, dynamic viscosity and molecular weight increased with increasing the sulfur content. On the other hand, the iodine number was decreased by the increase of the sulfur content. This indicated that the sulfurization reaction temperature followed in the experimental section was suitable for such oils.

Careful inspection in the above mentioned Tables revealed that the molecular weights concerning the sulfurized castor oil had higher values than the corresponding sulfurized jojoba oil in all concentrations. This was attributed to the chemical configuration of the castor oil, three dimensional structure of the triglyceride <sup>(32)</sup>, and its double bonds which tended to increase the degree of cross linking by sulfur atoms.

### Grease evaluation

The preparation of lubricating greases was a complicated trial and error process in which the optimization of the ingredients and the reaction schemes were to achieve the desired grease consistency. Thus, the development of lubricating greases with the right consistency required stringent optimization of the components and the preparation scheme. Important performance properties such as rheology, oxidation, oil separations and dropping point were largely dependent on the grease hardness and its ability to maintain a stable lubricating film at the metal contact zone. Accordingly, four bio based greases were prepared based on jojoba oil, castor oil, sulfurized jojoba and sulfurized castor oils with 8% sulfur by weight designated as G1, G2, G3 and G4 respectively (Table 5).

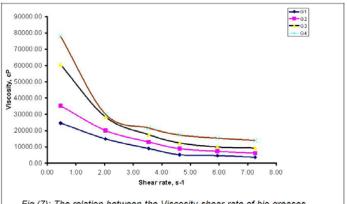
|  | Gl  | G2   | G3   | G4   | Test methods |  |
|--|-----|------|------|------|--------------|--|
| Penetration at 25°C                                  |     |      |      |      |              |  |
| Un worked  | 290 | 285  | 275  | 265  | ASTMD-217    |  |
| worked   | 297 | 293  | 282  | 270  | ASIMD-217    |  |
| Dropping point, °C                                   | 155 | 165  | 200  | 210  | ASTMD-566    |  |
| TAN, mg KOH/gm, @72h                                 | 2.1 | 2.7  | 1.65 | 1.75 | ASTMD-664    |  |
| Oil separation, Wt%                                  | 5   | 5.6  | 2.6  | 3    | ASTMD-1724   |  |
| Oxidation Stability 99°C@<br>96h, pressure drop, psi | 3.5 | 6.9  | 1.5  | 3.4  | ASTMD-942    |  |
| Copper Corrosion 3h/100°C                            | Ia  | Ia   | Ia   | Ia   | ASTMD-4048   |  |
| Code grease according to                             |     |      |      |      |              |  |
| NLGI   | 1   | 1    | 2    | 2    |              |  |
| Egyptian standard                                    | LB  | LB   | LB   | LB   |              |  |
| Apparent Viscosity, cP, @ 90<br>℃                    | 928 | 1420 | 3125 | 6456 | ASTMD-189    |  |

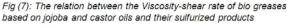
It is worth mentioning that the specifications of all the prepared bio greases met with the National Lubricating Grease Institute-2 (NLGI-2). In the meantime, G3 and G4 had thickening power over G1 and G2. This indicated that the role of the sulfurization oils used in the preparation of bio greases where the increase of molecular and dynamic viscosity that led to thickening power as compared with nonsulfurized oils.

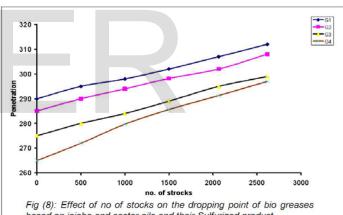
In general, data in Table 5 show that the bio greases preparation was complicated trial and error processes in which the optimization of the fluids, jojoba, castor and their sulfurized oils, and the chemical compositions of these oils were critical to achieve the desired grease property. The type of these oils and its composition played important roles in the physicochemical characterization of the prepared greases.

The rheological behavior of the prepared greases (G1-G4) was explored. The apparent viscosity- shear rate profiles at temperature 110oC for these greases were investigated and presented in Figure 7. From these data, it was clear that the apparent viscosity decreased approximately linearly in the order of G4 > G3 > G2 > G1 in the first region up to shear rate 2.0 S-1 . After that, in the second region, the viscosity almost remained constant with increasing the shear rate for all the greases with the same trend. It is apparent that the rheological

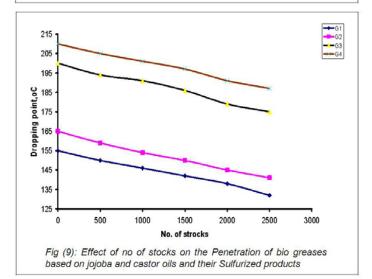
properties for the prepared greases G4 and G3 were improved with the sulfurized oils. Such improvements might be attributed to the high degree of cross linked of the sulfurized castor oil than sulfurized jojoba oil. This observation was further supported by the high molecular weights of the sulfurized castor oil and sulfurized jojoba oil (Table 3 & 4), which led to the increase of both the compatibility and the electrostatic forces between the ingredients of the prepared bio greases.







based on jojoba and castor oils and their Sulfurized product



The experimental data graphically presented in Figures 8 and 9. These data showed that the variation of the dropping points and the penetration values with different mechanical strokes from 60 to 2500. It was obvious that the mechanical and thermal stabilities for the prepared greases are in the order of G4 > G3 > G2 > G1. It was apparent from these Figures that the greases G2 and G4 based on castor and its sulfurized products were more efficient concerning the thermal and the mechanical properties than the corresponding greases G1 and G3 based on jojoba and its sulfurized product. This view agreed with the molecular weight data for CO, SC8, JO and SJ8 (Table 3 & 4) and revealed that the chemical composition role for the jojoba oils and the castor oils.

# 4. CONCLUSIONS

The results presented in this investigation indicated the following conclusions:

1-The fatty acids compositions of the jojoba oils are different from those of castor oils.

2- The sulfurization reactions for the jojoba oils and the castor oils improved their properties as greases.

3-Bio-grease based on castor oil and its Sulfurized products showed better performances concerning the mechanical stability as compared with the jojoba oil. However, the oxidation stability showed a reverse trend.

4-Both jojoba and castor oils were good raw materials for the synthesis of bio greases.

# References

[1]- El-Adly R. A. (1999). Producing Multigrade Lubricating Greases from Animal and Vegetable Fat By-products. J. Synthetic Lubrication. Vol.16, No.4, pp. 323-332.

[2]- El-Adly R. A.; El-Sayed S. M. & Ismail M. M. (2005). Studies on TheSynthesis and Utilization of Some Schiff's Bases: 1. Schiff's Bases as Antioxidants for Lubricating Greases. J. Synthetic Lubrication Vol.22, pp. 211-223.

[3]- El-Adly, R.A & Enas A. Ismail. (2009). Study on Rheological Behavior of Lithium Lubricating Grease Based on Jojoba Derivatives. 11thLubricating Grease Conference, Mussoorie, India. February 19-21 2009 (NLGI India Chapter)

[4]- El-Adly,R.A. (2004). A Comparative Study on the Preparation of Some Lithium Greases from Virgin and Recycled Oils, Egypt J. Petrol Vol.13, No, 1. pp. 95-103.

[5]- El-Adly,R. A and Ismail, E.A,. Lubricating greases based on fatty by-products and jojoba constituents, Chapter 8, Tribology-lubricants and lubrication, ISBN 978-953-307-371-2, INTECH publisher, 2011

[6]- El-Adly, R.A.; El-Sayed, S.M. & Moustafa, Y.M. (2004). A Novel Application of Jojoba Meal as Additives for Sodium Lubricating Grease, The 7th International Conference on Petroleum & the Environment, Egyptian petroleum Research Institute In Cooperation with EURO-Arab Cooperation Center & International Scientists Association, Cairo, Egypt. March 27-29 2004.
[7] Jaime Wisniak, Potential uses of jojoba oil and meal - a review Industrial Crops and Products 3 (1994) 43-68 [8] A. Scarpa, A. Guerci: Various uses of the castor oil plant (Ricinus communis L.) – a review. J Ethnopharmacol. 1982, 5, 117–137.

[9] M. F. Ali: Edible oils, fats and waxes. In: Handbook of Industrial Chemistry: Organic Chemicals.

[10] O. D. Onukwlo, P. K. Igbokwe: Production and characterization of castor oil-modified alkyd resins. J Eng Appl Sci. 2008, 3, 161–165.

[11] Hatice Mutlu1 and Michael A. R. Meier: Castor oil as a renewable resource for the chemical industry. Eur. J. Lipid Sci. Technol. 2010, 112, 10–30

[12] Braithwaite, E.R.: Lubrication and Lubricants, Elsevier Publishing Company (1967) 197-240

[13] Cameron, A.: Principles of Lubrication, Longmans Green (1966) 528-541

[14] Hoshino, M.: Theory of Grease Lubrication, Journal of Japanese Society of Tribologist, Vol.47, No.1 (2002) 8-14

[15] Sullivan, T. Soy Grease on Track for Sales Boom. Lube Report 2003, July 22.

[16] Bessette, P. A.; Stone, D. S. Synthetic Grease (Chapter 23). In Synthetic Lubricants and High Performance Functional Fluids.

[17] Dwivedi, M. C.; Sapre, S. Total Vegetable-Oil Based Greases Prepared from Castor Oil. J. Synth. Lubr. 2002, 19 (3), 229.

[19] Florea, O.; Luca, M.; Constantinescu, A.; Florescu, D.
The linfluence of Lubricating Fluid Type on the Properties of Biodegradable Greases. J. Synth. Lubr. 2003, 19 (4), 303.

[20] "Collaborative Study of the Oil Stability Index Analysis". Tod A. Jebe, Mark G. Matlock and Ronald T. Sleeter. JAOCS, vol. 70, #11, pp1055-1061, 1993

[21] Official methods of analysis of the association of Agricultural chemists. 15th ed., published by A.O.A.C, (2000)

[22] Peeler, R. L.. Hartmann, L. M.. "Evaluation of Sulfurized Sperm Oil Replacements", presented at the 40th Annual Meeting of the National Lubricating Grease Institute, Denver, Colo.. Oct 1972.

[23] Refaat A. El-Adly, A. H. Bedier, Enas A. Ishmael and Modather F. H, A Study on preparation and evaluation of biogrease based on jojoba oil and its derivatives. The 14th. International Conference On Petroleum Mineral Resources and Development, EPRI,Nasr city, Cairo, Egypt. March, 2011
[24] Wisniak, J. (1994). Potential uses of jojoba oil and meala review. Industrial Crops and products.3.43-68.

[25] Kono, Y.; Tomita, K.; Katsura, H. & Ohta, S. (1981). Antioxidant in Jojoba Crude Oil, In: Puebla, (Editor), Proceedings of the Fourth International Conference on Jojoba, Hermosillo, pp 239-256.

[26] Miwa, T.K. (1971). Jojoba Oil wax Esters and Derived Fatty Acids and Alcohols, Gas Chromatographic Analysis , J.Am.Oil Chem., Vol.48, pp 299-264.

[27] Jayadas N. H.(2008) Evaluation of the oxidative properties of vegetable oils as base stocks for industrial lubricants using spectroscopic and thermogravimetric analyses, J. Synthetic Lubrication 2008; 25: 105–113 International Journal of Scientific & Engineering Research, Volume 5, Issue 6, June-2014 ISSN 2229-5518

[28] Dweck J, Sampaio CMS. Analysis of the thermal decomposition of commercial vegetable oils in air by simultaneous TG/DTA. Journal of Thermal Analysis and Calorimetry 2004; 75:385–391

[29] Stachowiak, N.J. Fox, G.W. Vegetable oil-based lubricants—A review of oxidation, Tribology International 40 (2007) 1035–1046

# IJSER